

Installation Manual

PCSK-03R

Introduction

This installation manual explains how to install PCSK-03R on typical computers (does not cover all computers).

PC

| HP t520 Thin Client | page 4 |
|--|---------|
| HP t310 Zero Client | page 5 |
| HP Z2 Mini G3 Workstation / G4 Workstation | page 6 |
| HP EliteDesk800 G3 DM | page 7 |
| HP Elite Slice | page 8 |
| HP t310 G2 Zero Client | page 9 |
| HP t530 Thin Client | page 10 |
| Dell Wyse 3010TC / T10 / 5030PCoIP / P25 | page 12 |
| Dell Wyse 5010TC / D10D / D10DP | page 13 |
| GIGABYTE GB-BKi7HT2-7500 / GB-BKi7HT-7500 | page 14 |
| Lenovo ThinkStation P320 Tiny | page 15 |
| FUJITSU FUTRO S740 | page 16 |
| EIZO DuraVision DX0211-IP | page 18 |
| EIZO DuraVision EVS1VX / EVS1VS | page 19 |

HP is a registered trademark of HP Hewlett Packard Group LLC.

EliteDesk and Elite Slice are a registered trademark of Hewlett-Packard Development Company, L.P. Dell is a registered trademark of Dell Inc.

Wyse is a trademark or a registered trademark of Dell Inc.

GIGABYTE is a registered trademark of GIGA-BYTE Technology Co., Ltd.

Lenovo, ThinkCentre and ThinkStation are registered trademarks of Lenovo Corporation.

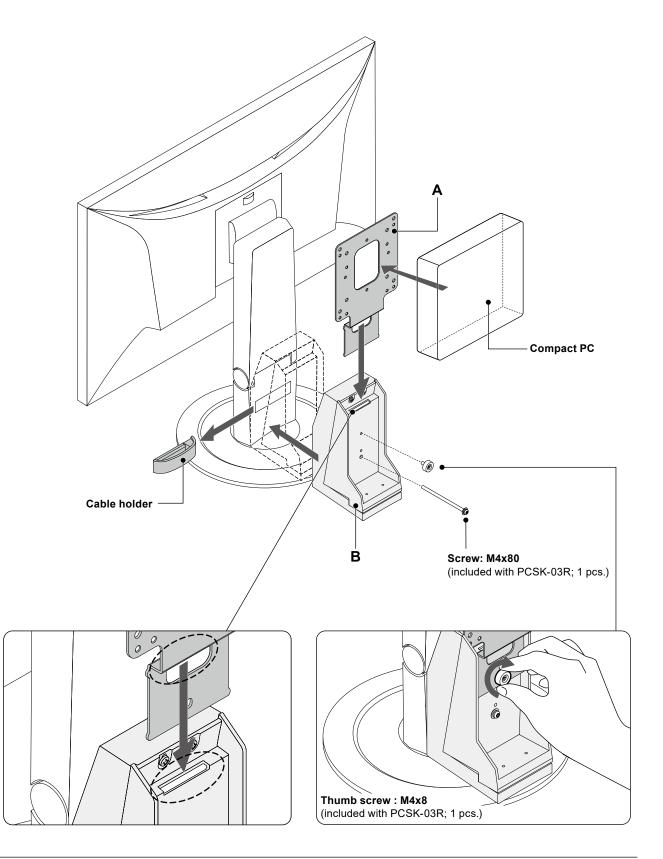
TORX is a registered trademark of Acument Intellectual Properties, LLC.

FUTRO is a registered trademark of Fujitsu Client Computing Limited.

EIZO, the EIZO Logo and DuraVision are registered trademarks of EIZO Corporation in Japan and other countries.

All other company names, product names, and logos are trademarks or registered trademarks of their respective companies.

How to Install a PC on a Monitor



Attention

 Attaching PCSK-03R will reduce the monitor's tilt range. Without PCSK-03R: -5° to 35°
With PCSK-03R: -5° to 17°

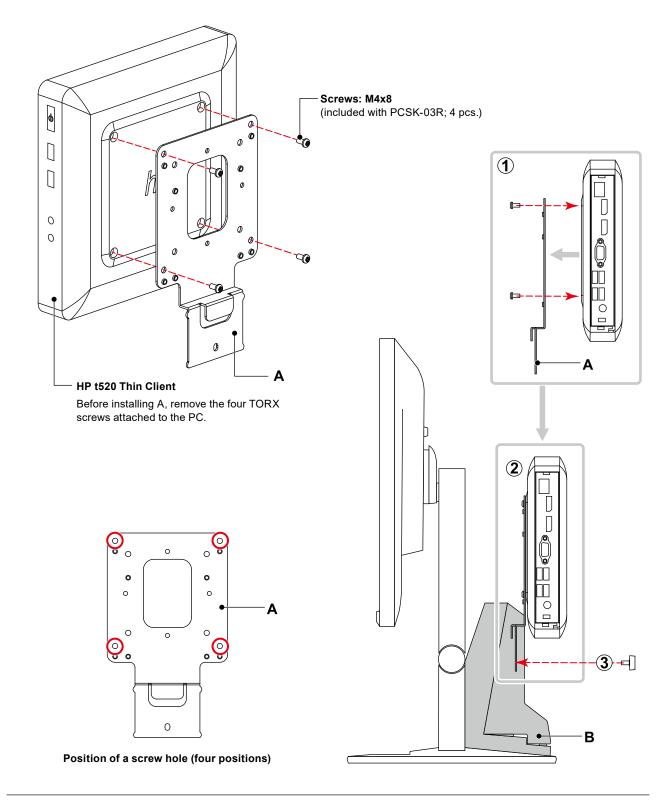
HP t520 Thin Client

Parts required

• Screws: M4x8 (included with PCSK-03R; 4 pcs.)

Tools required

- Phillips screwdriver (#2)
- TORX driver (T10)

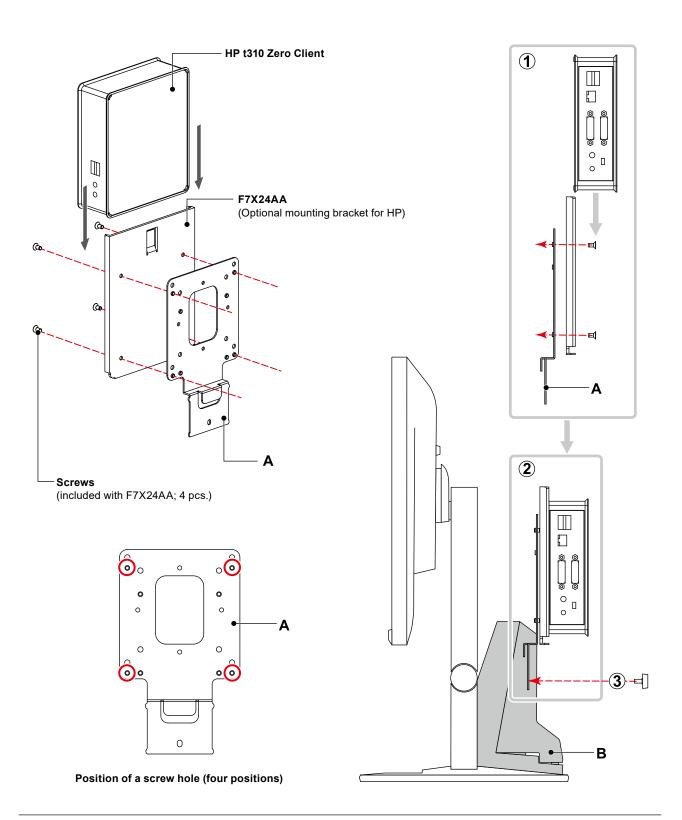


HP t310 Zero Client

Parts required

- F7X24AA (Optional mounting bracket for HP)
- Screws (included with F7X24AA; 4 pcs.)

Tools required

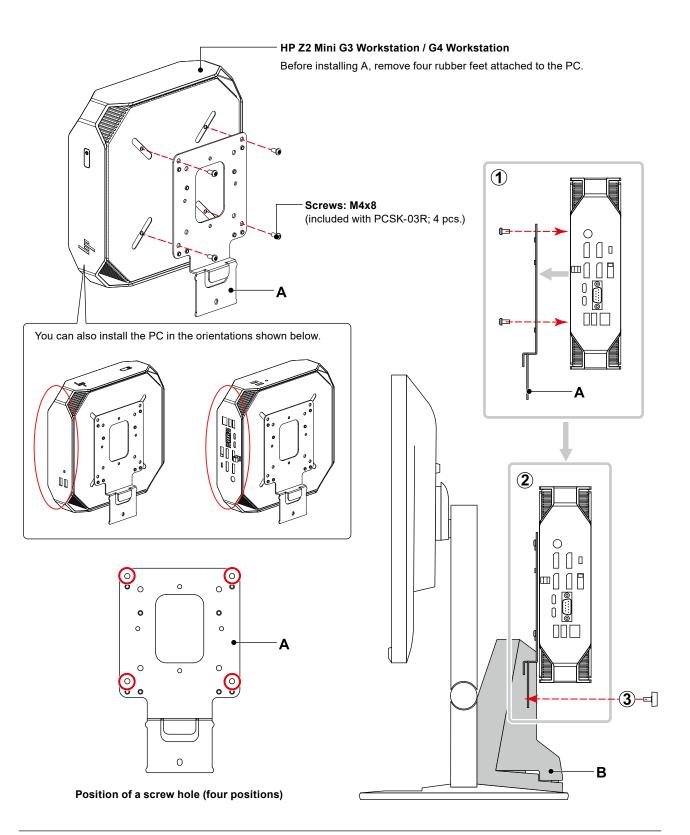


HP Z2 Mini G3 Workstation / G4 Workstation

Parts required

• Screws: M4x8 (included with PCSK-03R; 4 pcs.)

Tools required

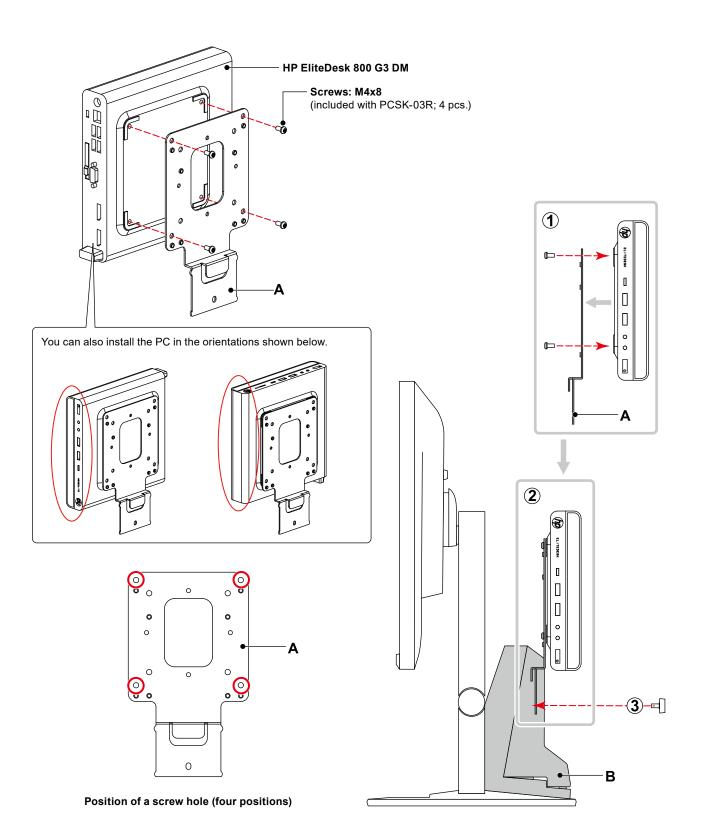


HP EliteDesk800 G3 DM

Parts required

• Screws: M4x8 (included with PCSK-03R; 4 pcs.)

Tools required

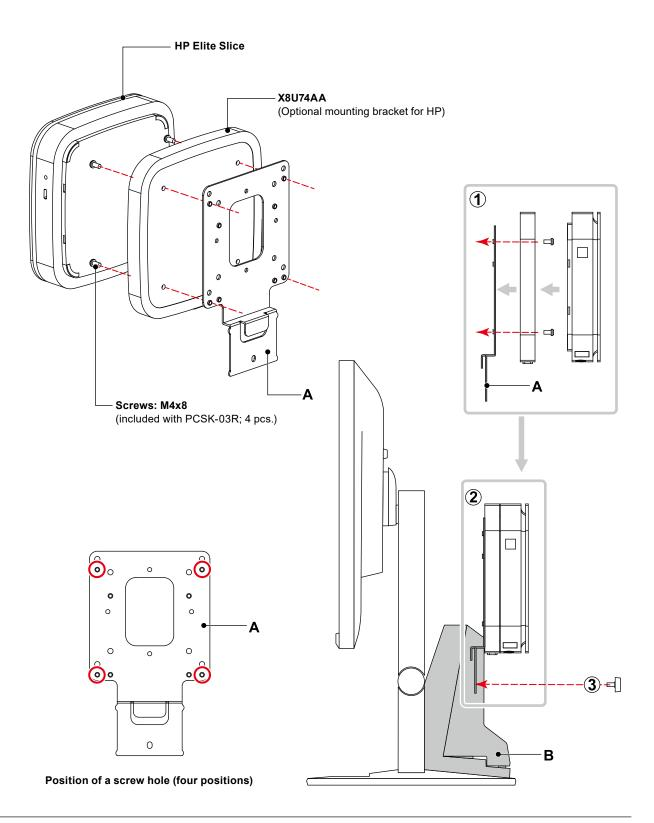


HP Elite Slice

Parts required

- X8U74AA (Optional mounting bracket for HP)
- Screws: M4x8 (included with PCSK-03R; 4 pcs.)

Tools required

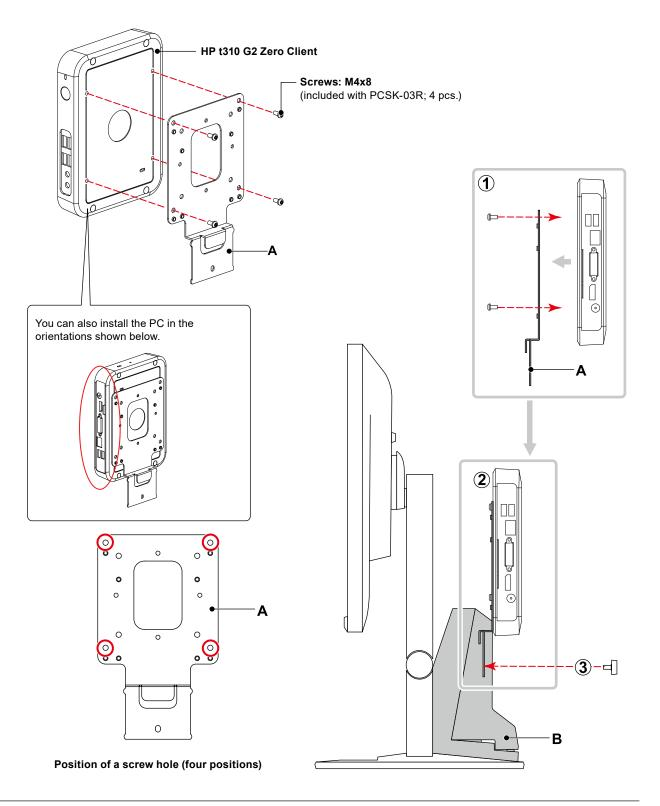


HP t310 G2 Zero Client

Parts required

• Screws: M4x8 (included with PCSK-03R; 4 pcs.)

Tools required

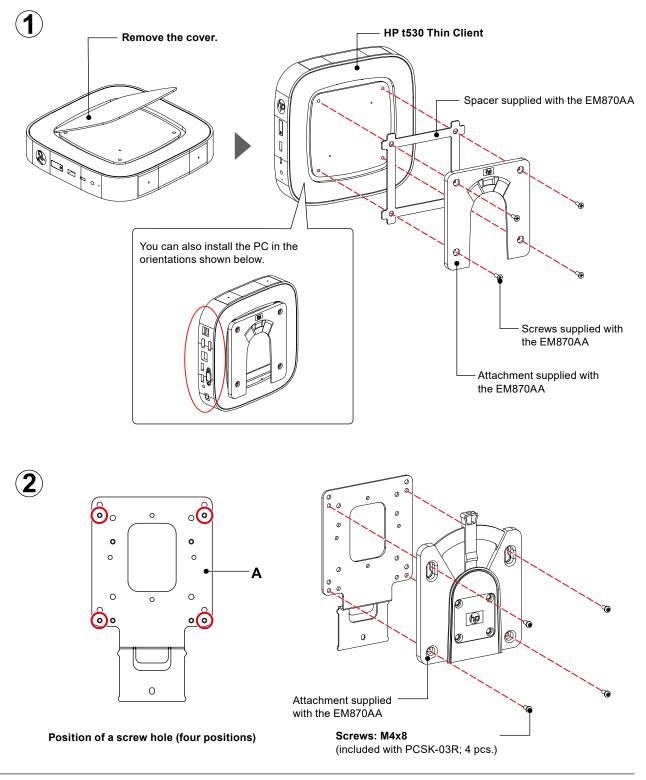


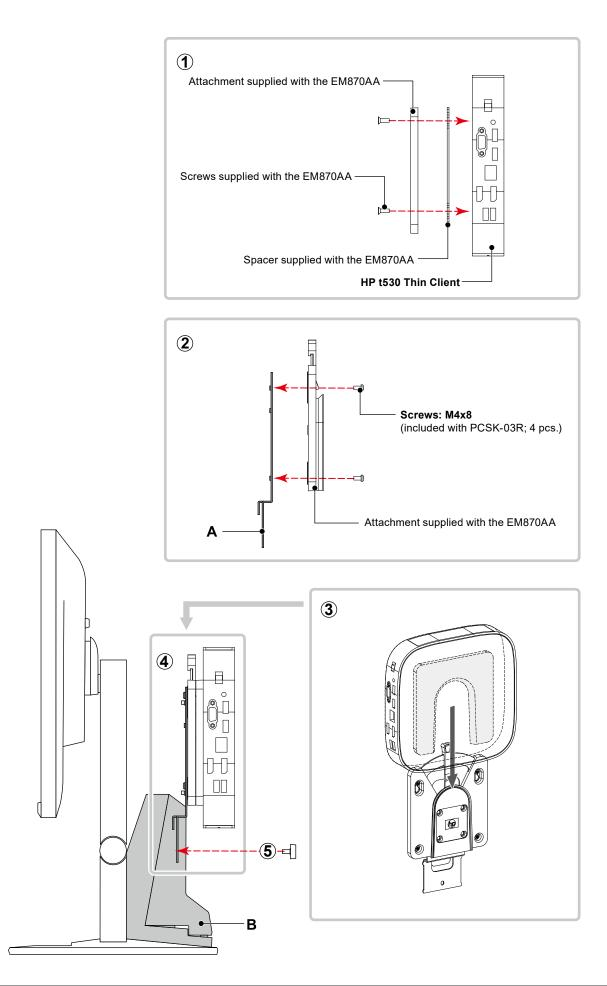
HP t530 Thin Client

Parts required

- EM870AA (Optional HP Quick Release Attachment)
 - Quick Release Attachment (2 types)
 - Screws : M4x12 (4 pcs.)
 - Spacer with a thickness of 2 mm
- Screws: M4x8 (included with PCSK-03R; 4 pcs.)

Tools required



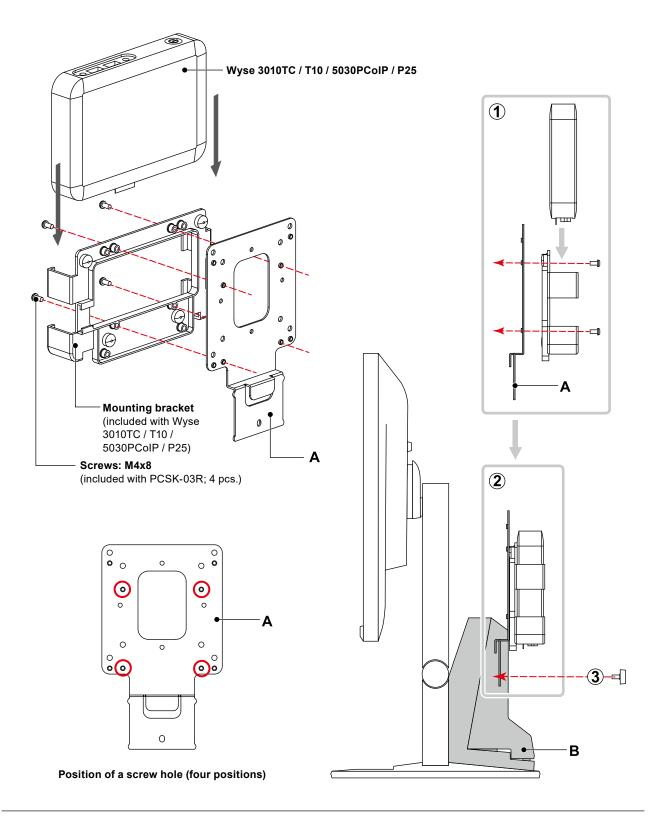


Dell Wyse 3010TC / T10 / 5030PCoIP / P25

Parts required

- Mounting bracket (included with Wyse 3010TC / T10 / 5030PCoIP / P25)
- Screws: M4x8 (included with PCSK-03R; 4 pcs.)

Tools required

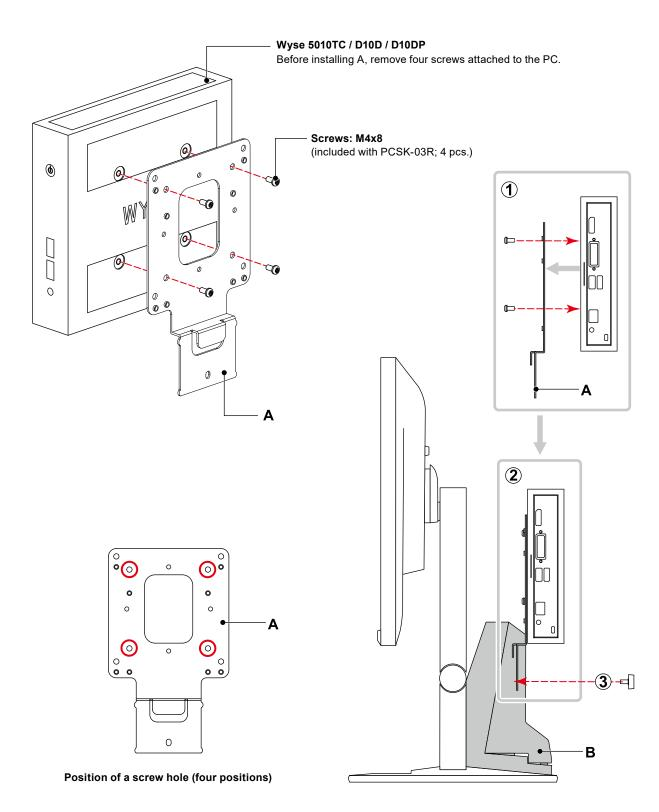


Dell Wyse 5010TC / D10D / D10DP

Parts required

• Screws: M4x8 (included with PCSK-03R; 4 pcs.)

Tools required

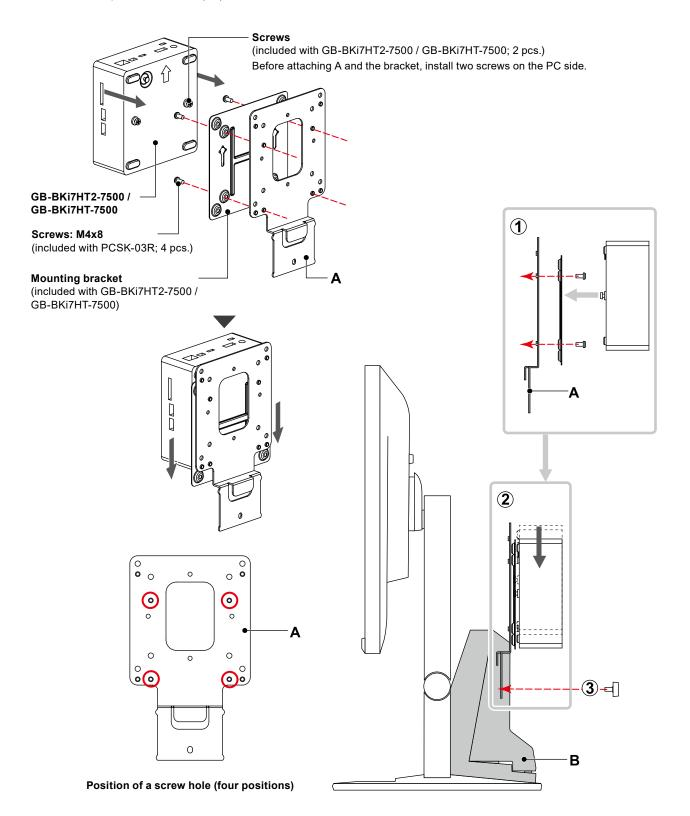


GIGABYTE GB-BKi7HT2-7500 / GB-BKi7HT-7500

Parts required

- Mounting bracket (included with GB-BKi7HT2-7500 / GB-BKi7HT-7500)
- Screws (included with GB-BKi7HT2-7500 / GB-BKi7HT-7500; 2 pcs.)
- Screws: M4x8 (included with PCSK-03R; 4 pcs.)

Tools required

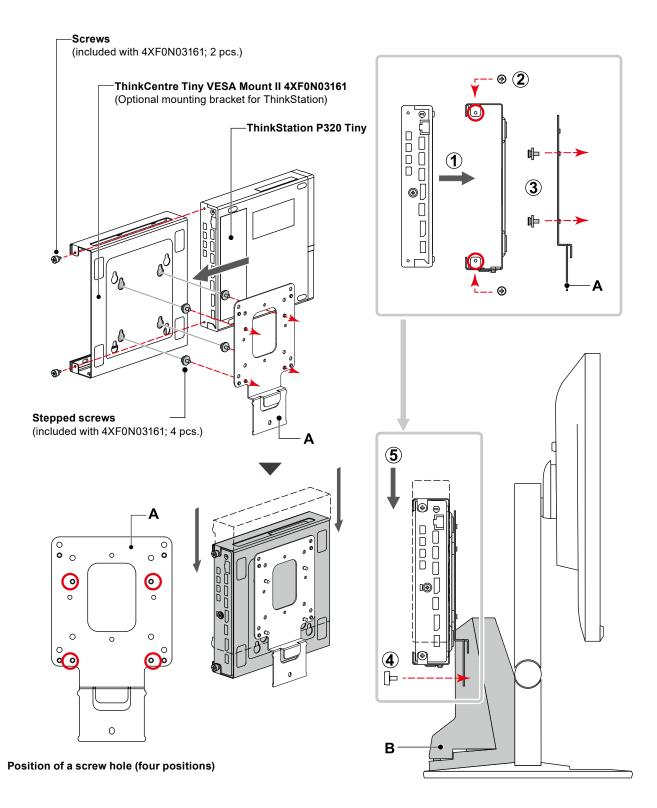


Lenovo ThinkStation P320 Tiny

Parts required

- ThinkCentre Tiny VESA Mount II 4XF0N03161 (Optional mounting bracket for ThinkStation)
- Screws (included with 4XF0N03161: 2 types; total of 6 pcs.)

Tools required

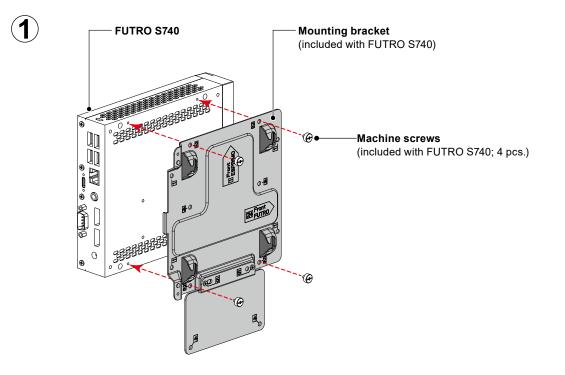


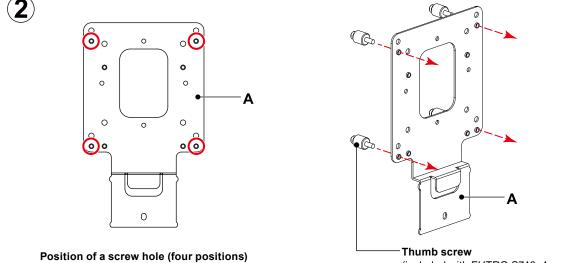
FUJITSU FUTRO S740

Parts required

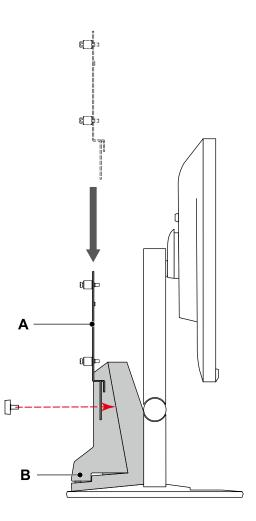
- Mounting bracket (included with FUTRO S740)
- Screws (included with FUTRO S740: 2 types; total of 8 pcs.)

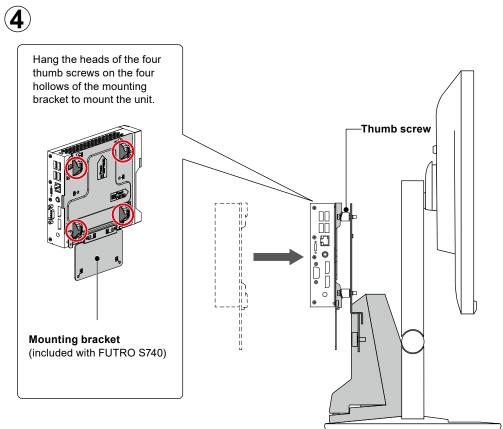
Tools required





(included with FUTRO S740; 4 pcs.)





EIZO DuraVision DX0211-IP

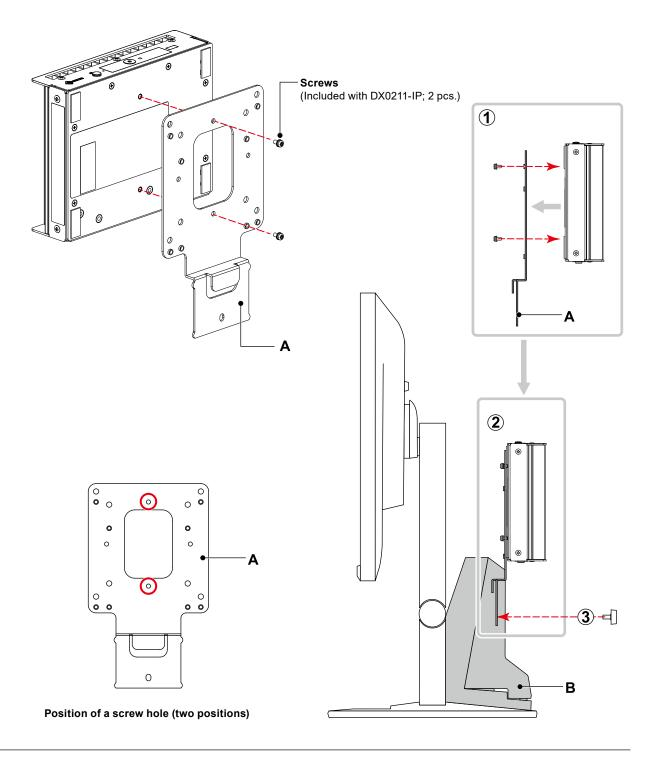
Note

• Applies to products with Ver.5.2 of the software or newer versions.

Parts required

• Screws (included with DX0211-IP; 2 pcs.)

Tools required

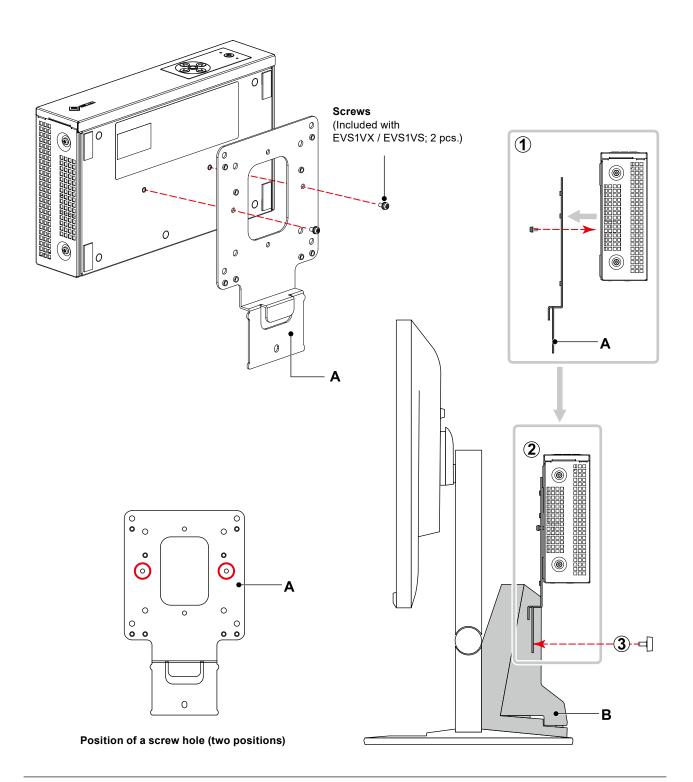


EIZO DuraVision EVS1VX / EVS1VS

Parts required

• Screws (included with EVS1VX / EVS1VS; 2 pcs.)

Tools required





00N0N413AZ IM-PCSK-03R